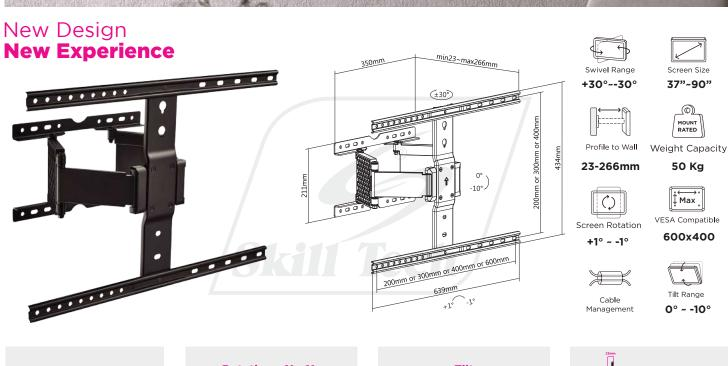
## **SH 442P**

## Full-motion LED/LCD/Curved TV Wall Mount For most 37" ~ 90"

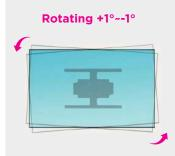




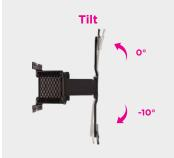




Pull Out
Holds your TV and move forward / backward according to your preference.



**Screen Rotation**Screen rotation is available for the level adjustment of the screen.



**Tilting**Tilt reduce the glare of overhead lights or if your screen is too high and can't be adjusted to your eye level.



Ultra Slim
Will make your screen well arranged to the wall.
Most slimmest profile with elegant look.